



Harness passes through open hole.


Cut wire goes into closed off hole.

Scotchlok connector





Use pliers to push the metal spade down until it is flush with plastic. This is what makes the electrical connection between the two wires.



Close the hinge cover on the connecter, this finishes the process. This illustration is used in the next step for wiring the side marker lights.